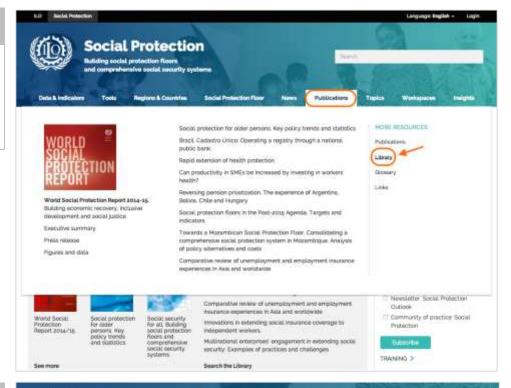
## **SPP USER GUIDE:**

## Searching for a resource in the Library – a quick introduction

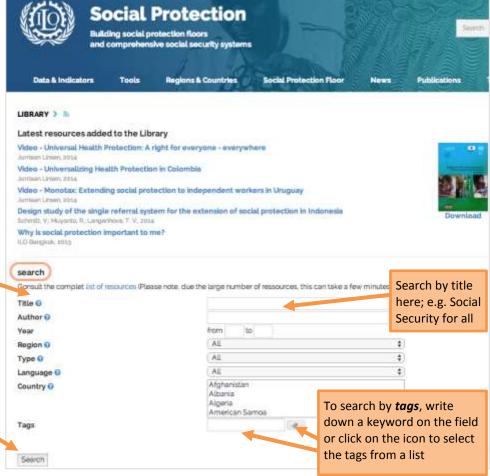
#### STEP 1

Click on *Library* in the *Publications* menu on the top of SPP homepage (www.social-protection.org).



### STEP 2

On the *Library* page, scroll down to *Search* for a resource. You can search by title, author, year, region, type, language, type, country and tags.



Place your mouse over the blue information icons of for help on how to fill in what to select in the search fields

Click **Search** to see your search

results

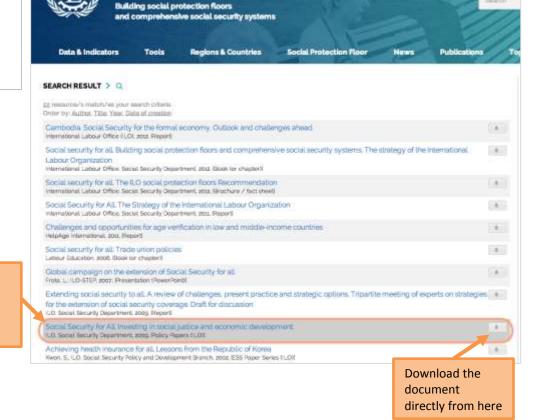


# **Social Protection**

Building social protection floors and comprehensive social security systems

STEP 3

On the **Search results** page scroll down and look for the result you are interested in



Social Protection

Click to open the document to read the summary and other information

#### STEP 4

On the resource page, you can **Download** the resource or scroll down to read the resource **summary** (if included). Some documents may also provide an **External link** to the document

Some resources are available in more than one language. Other language versions of the resource, if there are any, are indicated below the title

