Addressing the multi-dimensional factors of social exclusion

Luis Frota STEP Programme ILO Social Security Department Turin, 27 November 2007

Contents

Concepts, definitions, manifestations of se • Activity # 1: Understanding Social Exclusion Measures and their use • Activity # 2: Identifying Social Exclusion Strategies to combat social exclusion • Contributions of social protection to social inclusion • Activity # 3: Value added of social protection to social inclusion

Activity #1 – What is social exclusion?

discuss in small groups

- Give some manifestations of social exclusion in your context?
- Think about the meanings of social exclusion and social inclusion in those situations
- How do they differ from poverty are they used interchangeably?

discuss these with other people (whole class)

-What do different concepts tell about how different societies see social exclusion?

–Do you consider a **relevant** concept to better understand reality and better focus policy intervention?

-Can you see any **problems** associated with using social exclusion in social policy?

What we see is that...

- Concepts reflect different socio political and institutional frameworks :
 - solidarity paradigm (social bounds),
 - specialisation paradigm (discrimination),
 - monopoly paradigm (social closure)..
- Such different meanings also reflect different predominant systems of thinking and societal ideals (belief on what society should be and how it could change if at all)

Inter-connected concepts :

- risk/vulnerability,
- relative/absolute/chronic/extreme/core poverty
- adverse incorporation
- social cohesion
- social exclusion/inclusion

Social exclusion :

Structural / Multidimensional / Cumulative

Coming from the *economic*, *social or political* spheres

Can **affect** *individuals, communities and/or territories or areas*

Process

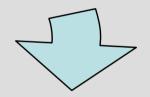
Progressively **distances** these from other *groups and localities*

Creates a **dependent relationship** with those who hold the *power and resources*. Result: More entrenched poverty, vulnerability and potential destitution.

The poorest lack clean water, healthcare, access to land, housing, farm inputs and information about HIV and AIDs prevention.



They have unequal access to community resources and services delivered by external organisations



They are often excluded in the distribution of resources and services because they are women, don not 'belong' or know influential people.

They have limited social support mechanisms, and do not have the means to generate new ones.




They have limited or no assets to mitigate or cope with the impacts of these risks. They cannot save or make investments. Qualitative results of the "Conflict Impact and Vulnerability Assessment" conducted in 10 communities in 3 provinces for the Angolan social action fund.

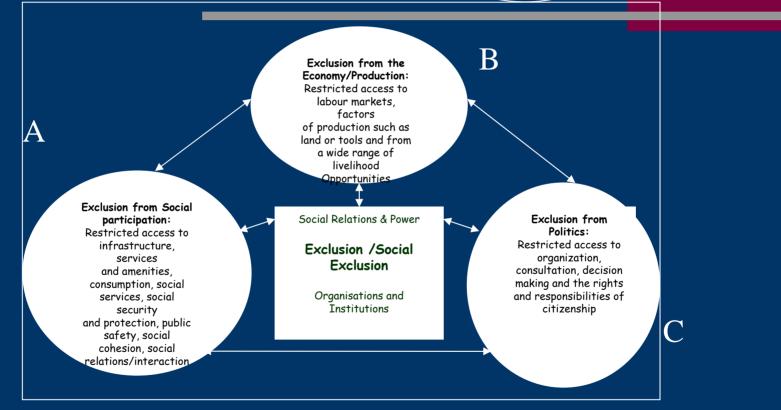
Source: Ducados, in Social Protection and Inclusion, ILO and STEP, 2006



The poorest are also the most at risk from disease, malnutrition, poor health and loss of employment and from violence and robberies. However ...



In peri-urban areas, in particular, they do not trust that leaders can deliver services equitably, nor manage and contain conflict and violence. **Social Exclusion** : "both a **process** and a **state** that **prevents individuals or groups from full** *participation* in social, economic and political life and from **asserting their** *rights*.



It derives from exclusionary relationships based on *power*" (DFID).

• Social inclusion is the <u>process</u> by which the exclusionary processes and relationships that contribute to social exclusion are addressed.

It promotes <u>a sense of</u> belonging and selfidentification in relation to others.

Concepts highly debated

- Exclusion has a certain subjective element **can it be measured**?
- Exclusion stems also from the fact that society in general (or certain groups and/or individuals within society) establish and maintain rules that are more or less explicit – should these rules or norms be challenged?
- Excluded groups are sometimes regarded by wider society as being in some way responsible for their exclusion and are blamed for their conduct –should government intervene?
- Exclusion assists in the definition of 'others' and 'otherness' which might be contrary to societal ideal of all equal (non acceptance of positive antidiscrimination)

- Exclusion often provokes normative assumptions that exclusion is bad whilst inclusion is good, and therefore ignores the ways in which inclusion can be bad for poor people ("adverse incorporation").
- The use of inclusion is often limited to the disadvantaged and does not question society's organization (assumes it is ok)

Implications of different dimensions

Power "Can poor people organize? Do they have the conscience of an enduring status?"

Relational: "The problem of the poor is that their friends are also poor".

Cumulative "being ill and socially isolated when you are poor will compound the risk to being on the streets"

- Symbolic "it is who's fault you are excluded?" " this is the way roma people are? Should they participate in politics?"
- **Institutional** "health bureaucracies do not cater for individual specific needs of HIV people"
- Dynamics/process "Are repeated spells of unemployment the manifestation of social exclusion or of dynamic labour markets?"

Social exclusion high in rural areas and in fringes of urban areas

- Rural to Urban migration disconnecting people from community, leading to social isolation
- Inferior position of migrants in cities
- Oppression of various groups (due to gender, age, ethnicity, etc) within communities – beware of community targeting
- Lack of trust, negative experiences working with NGOs (institutional domain)

In short

It is important to have a narrow income definition of poverty (eg. to bridge the poverty gap through income transfers).

Social exclusion is complementary to poverty - are not mutually exclusive. **Different factors** – geographical isolation, vulnerability to disease, low social status – **interlock to prevent people escaping poverty.** Social exclusion describes how people are **left out of or prevented from participating in processes that lead to growth**, improved welfare and, ultimately, development:

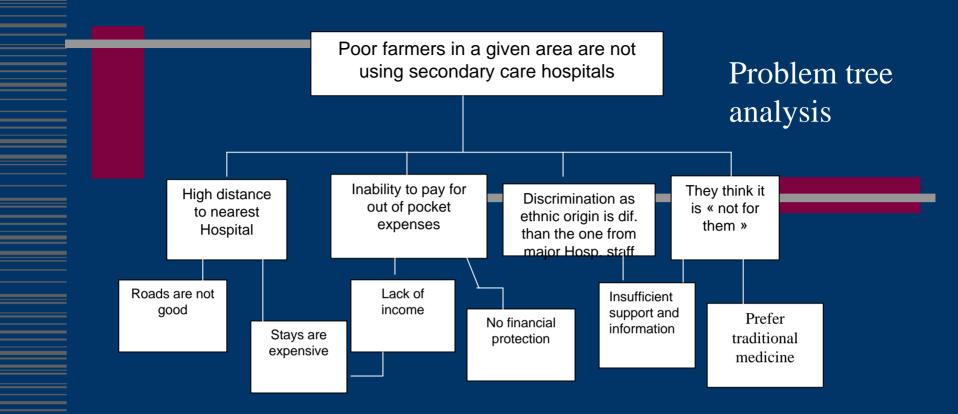
- Restricted access to credit and insurance
- Incapacity to invest in education and training
- Not covered by any formal social security mechanism

Understanding and tackling social exclusion has the potential to contribute in a significant way to **long term** poverty reduction by focusing on the notions of **vulnerability and capabilities**.

Activity # 2 Identifying social exclusion (small group work)

(1) Define and focus on a particular **problem area**:

- Define the main relevant **manifestations** of social exclusion Depart from an initial **outcome problems** but :
 - Do not restrict to *sector* problems initially because solutions can be manifold nor try to see first *who* are the problems : rather focus on barriers
 - Point out their **underlining causes** of poor performance and how these relate to each other
 - (2) Seek **relevant data** for confirmation that you really have a problem there What data will you need ? (primary, secondary indicators..)
 - What output indicators would you like to produce for diagnosing and following up on that? At what levels (macro, meso, micro)?



Example: there is a low utilization of services amongst a particular group – what are the causes ?

Data at macro level

Example : Harmonised indicators of social exclusion by the EU in 2001

Indicator

Primary indicators

- Low income rate after transfers with low-income threshold set at 60% median income, with breakdowns by gender, age, activity status, household type and housing tenure
- Distribution of income, using income quintile ratio
- Persistence of low income
- Median low income gap
- Regional cohesion (measured by variation of employment rates)
- Long-term unemployment rate
- People living in jobless households
- Early school leavers not in education or training
- Life expectancy at birth
- Self-defined health status by income level

Performance of social protection systems are implicitly incorporated

Secondary indicators

- **11** Dispersion around the low-income threshold using 40%, 50% and 70% median national income
- 12 Low income rate anchored at a fixed point in time
- 13 Low income rate before transfers
- 14 Gini coefficient
- **15** Persistent low income (below 50% median income)
- 16 Long-term (over 12 months) unemployment share
- 17 Very long-term (over 24 months) unemployment share
- 18 People with low educational attainment

8 9 10

Atkinson Indicators (selected)

Indicators

- 1 The risk of financial poverty as measured by 50% and 60% of national median income
- **10** Proportion of the population living in households permanently at risk of financial poverty
- 17 Proportion of people who are low paid
- **18** Proportion of people unable to obtain medical treatment for financial reasons or because of waiting lists
- **19** Proportion of the population living in overcrowded housing
- 20 Proportion of people who have been in arrears on rent or mortgage payments
- 21 Proportion of people living in households unable in an emergency to raise a specified sum

Indicators to be developed

- 22 Non-monetary indicators of deprivation
- 24 Housing of poor environmental quality
- 26 Homelessness and precarious housing
- **28** Access to public and essential private services
- 29 Social participation and access to internet

Illustration of macro measures (I)

Various indicators of social exclusion and income: the ratio of people experiencing the specific situation within income quintiles, CEEC %

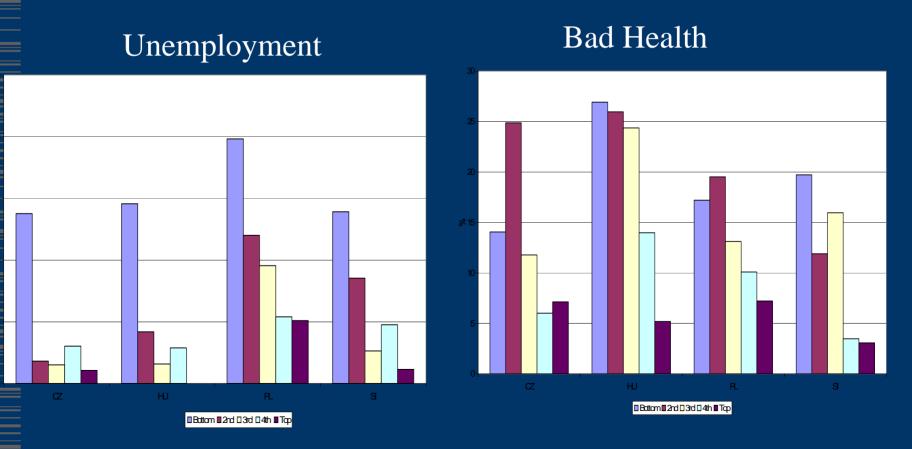
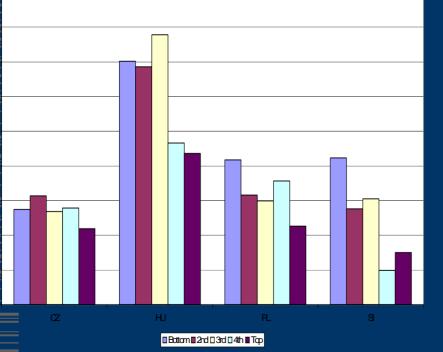
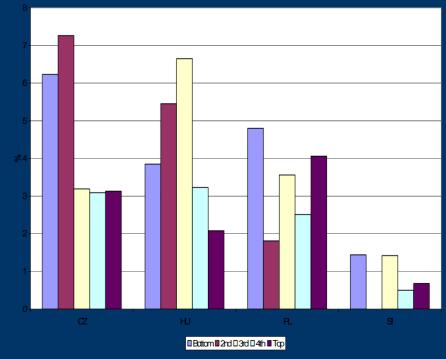


Illustration of macro measures (II)

Various indicators of social exclusion and income: the ratio of people experiencing the specific situation within income quintiles, CEEC %



Infrequent social contact



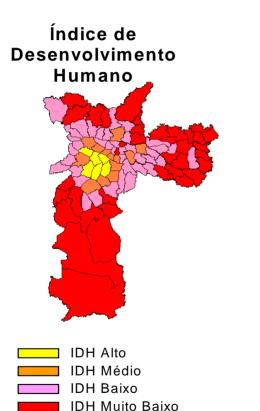
Unsafe area

Type of Exclusion Indicators	Types of Data that could be used
Economic	Income Levels, Relative Income Levels, Welfare Uptake levels, Age Dependency Ratios, Numbers of Individual Bankruptcies,
Training and Education	Education levels, literacy levels, rates of uptake of training, levels of supports available for vocational training measures, % of participants successfully completing accredited and not accredited training programmes
Employment & Income	Employment Levels, Unemployment Levels, % employment in social enterprises, discrimination
Housing and Accommodation	Availability of suitable accommodation, quality of accommodation, cost of accommodation, availability of subsidised accommodation, proximity of housing to public services
Health Care	Proximity to health services, the cost of services, the number of health service professionals per head of population, the availability of specific care treatments, the availability of specific medications etc, the available of care services
Information, Communication Technology (ICT)	Availability of access to the range of communication technologies
Culture	Ability of particularly minority groups to access culturally appropriate services. The extent and nature of pro-active targeting of particular minority groups. The levels of participation of minority groups in wider cultural activities

Indicator types and visualizing data

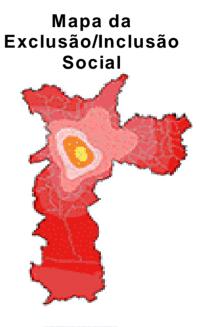
- Construction of multiple deprivation, unified social exclusion/inclusion indexes
 - British MDI
- Longitudinal:
 - cohort data
- Administrative data:
 - small area concerns, combining area characteristics and human characteristics
- Spatial distribution
 - Brazil IES

• Spatial mapping for benefit targeting in São Paulo (Brazil)





Até 21 Pontos De 22 a 38 Pontos De 39 a 52 Pontos De 53 a 65 Pontos Mais de 65 Pontos



1.00	-1.000.75
	-0.75, -0.50
1.1.1	-0.50, -0.25
	-0.25.0.00
	0.00. +0.25
	-0.25. +0.50
	+0.50.+0.75
-	-0.75.1.00

Other policy applications: (examples)

 Dynamics: who stays in poverty for how long? who comes back and who leaves?
 BHPS analysis hints for providing springboards

- Targeted support for lone mothers and families with children (child care, housing)...
 - Incidence of (for ex.) Child Poverty in CEES

Strategies

"All systems are designed to achieve what we observe"

- Actors/stakeholders
 - who are the key stakeholders?
 - How can they be involved or not?
 - How will you work with them?

• What will you (they) do:

- what areas can we act upon to minimize the impact of the causes of social exclusion?
- What value added can social protection have to solve the problems? How will it link to other sector activities?
- how should we focus our solutions to provide efficient responses to protect particularly those who are the most at risk?
- How will you organize to do it?

Role of stakeholders

- List different key stakeholders (voluntary sector, trade unions, public /civil society, community, businesses, financial-micro credit, social economy-cooperatives..)
- How should they be involved? What opportunities for collaboration, involvement, participation with/of different stakeholders?
- What is the possible role of government ? At what levels?
- What are threats? What will you do to minimize the impact of these threats?

What will you do?

Services Education Health Child Care Housing Employment

services

Income support Child Benefits Participation subsidies Pensions (social, ..)

Active measures Community projects Results orientation Evaluation/Mainstreaming

22

A framework - "the Irish Developmental Welfare State"

Other elements of a strategy

Solutions encompassing :

the physical environment (*the places*)
the *time* (depending on pilot or not...)
the policy environment
governance (structures involved, level of decentralization ...)

social attitudes

A typology of strategies

Reproductive
Palliative/compensatory
Preventive
Emancipatory

An example: the European Union Strategy on Social Protection and Social Inclusion

- Diversity of systems of social protection arrangements in Europe
- National reports streamlined Social Protection and Inclusion
- Mainstreaming social inclusion across economic, employment and social affairs
- Good practices and peer review mechanisms on social protection and inclusion strategies and programmes
- Monitoring system : clear objectives, indicators (incl. national adaptation) and a consolidated EU report

São Paulo's (Brazil) Social Inclusion Strategy (2001-2004)

REDISTRIBUTIVE PROGRAMMES

Minimum Family Income

(Poor families with dependents aged under 16) linked to education, health, social organization,culture

Labour grants

(Unemployed aged 16 to 29)

Work-Income grant (job skills and community activities);
Work/Learn grant (preadmission); - Work/Training grant (on-worksite training); Work/Job grant (on-the-job training)

Operation Employment

(Unemployed, preferably aged 21 to 39)

Aimed at job skills and the development of practical activities in work, income and job seeking

New Beginning

(Unemployed aged 40 or over)

- New Beginning Income (skills for job and income creation)

- New Beginning Employment (on-thejob training)

EMANCIPATION PROGRAMMES

Oportunidade Solidária

(Solidarity Opportunity)

(incubators for cooperatives and small businesses)

Central de Crédito Popular – São Paulo Confia

(People's Credit Centre – São Paulo CONFIA)

(various lines of finances for economic activities)

Occupational and community skills

(training for waged, independent or

community workers)

PROGRAMMES SUPPORTING LOCAL DEVELOPMENT

Develop São Paulo

(rebuilding the links in the economic chains, constituting productive systems and support for local aspects)

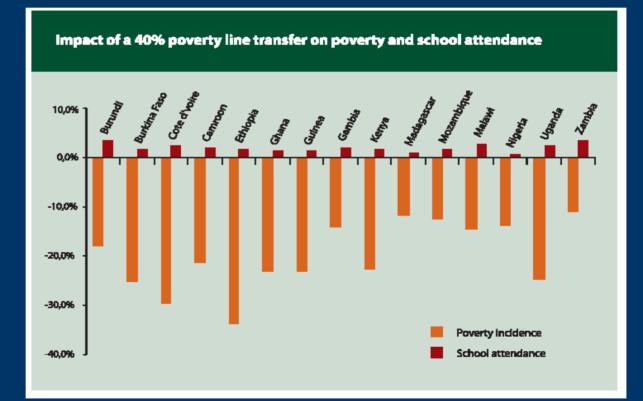
São Paulo Inclusive

(system for allocation of waged, independent and community service work and business intermediation

Social protection and social inclusion

- The vulnerability and the lack of social protection contribute to and are a manifestation of poverty and social exclusion.
- Lack of social protection may constitute an obstacle for the development of capabilities and the access to productive jobs and opportunities.
- Therefore, some social protection programmes are emerging which attempt to integrate and sequence multiple interventions across the economic, social and political spheres to help break multi-dimensional poverty traps.

How do we do this together better?



ACTIVITY # 3 – The value added of social protection for social inclusion

Read the 2 cases (CHILE SOLIDARIO AND BRAC) and discuss in class

How can social protection contribute to social inclusion?

The contribution of social protection to social inclusion

- social protection can contribute to broad objectives of:
 - maintaining minimum living standards,
 - providing income support,
 - providing employment opportunities and guarantees,
 - improving access to services, including health and reducing occupational risks.
- social protection can contribute to social inclusion and favourable incorporation.

 Social protection can prevent or reduce risks, which affect the excluded disproportionately more, preventing people from falling (back) to poverty

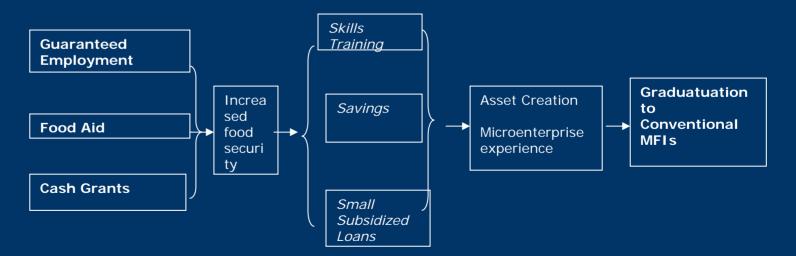
Ex. In rural areas, programmes to enable safe work include education programmes and the provision of equipment to ensure the safe use of hazardous chemicals, investments in infrastructure to reduce the impact of weather-related risks and hazards. Social protection can **protect** households or poor people, allowing them to cope better with risks.

They protect:

- from unacceptably low levels of income and consumption,
- which would exclude them temporarily or permanently
- from accessing health services, and their children from education.

 Social protection can promote opportunities for self enhancement and collective development, allowing to increase coping capacity and strategies (employment, education, services..)

Ex: Programmes that link skills development with protection (for example the ultra-poor BRAC programme in Bangladesh) can provide poor people with increased capacity and access to more skilled and more remunerative employment.



The specifics of programme design are critical for social inclusion ("the devil is in detail")

When programme design and implementation are done well, there can be very positive effects.

- For example: targeting can promote the inclusion of, for example, women or minority ethnic groups to make programmes more progressive.
- Targeting can also be used to break down stereotypes or assumptions about the types of work that excluded people / groups can do – for example women doing work that is traditionally assumed to be men's work.

On the other hand, if poorly designed, social transfers can maintain or introduce social exclusion

- For example, where eligible households are not included in programmes.
- Or when cash-for-work programmes provide very low wages that divert household labour away from working on their own land during critical times.

Further knowledge development on Social Exclusion with the ILO

Register and access a Web 2.0 Platform for:

Up to date information and documentation, tools, guides, worldwide experiences

Social networking/collaborative activities thanks to group work spaces, blogs, forums, wikis...



ww.ciaris.org

Conclusion: What did we learn?

Suggestion: group work on CIARIS on Mind mapping the domains and implications of social exclusion analysis and intervention Mind-mapping results from CIARIS Virtual Workshop on Social Protection and Inclusion, May 2007

Time for a break!



frotal@ilo.org

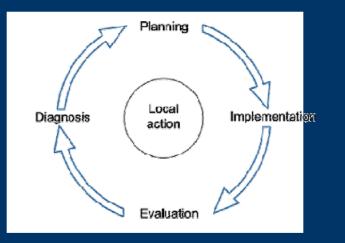
ADDITIONAL SLIDES

Designing projects for social inclusion

- → A project which seeks to combat social exclusion generally looks at the existence, location, extent and nature of exclusion and disadvantage
- → It operates by identifying and addressing the factors/barriers that cause and contribute to it, seeking to reduce their impact and improve the well being of the excluded.
- → It cannot in isolation tackle structural inequalities without other interventions but ideally contributes to it.

A project...

operates through cycles



 and principles: territorial action, integration, participation, partnership... **Integration'** - in the context of social exclusion is the process by which **actions and activities interconnect and mutually reinforce one another**, in order to respond to the multidimensional nature of exclusion.

At pr<mark>oject</mark> level, it can involve for example:

The availability of a comprehensive joint local analysis of the causes, processes and experiences of exclusion;

A detailed analysis of the various **relationships between the key stakeholders** within the locale

The **joint identification of a range of different development options** and opportunities during the planning phase

4. Promoting collaboration, joint development of tools between different sector specialists and sub project components to encourage a common and shared vision of the project

Ensuring the **involvement of policy/institutional actors** to improve the projects' impact at policy level **contributing to change the way society is organised**

Partnership' is a process by which different types of actors (public sector, private sector) agree to work together to implement a plan of action, a programme or a joint project through strategies and actions.

It can involve:

- 1. Recognition that partnership is a process, a relationship and as such takes time to grow and develop and indeed goes through a number of different cumulative and successive phases, including getting to know one another phase, a planning phase and an action phase.
- 2. The establishment of **good relations among/between the partners**. This involves being clear about what the role of the different partners is, and building **trust** between the partners.
- 3. The application of the principles of **transparency and fairness** among the partners in relation to acquisition and distribution of resources and tasks.
- 4. Recognition that Partnerships are not neutral bodies and being **clear about the power** structures with a particular partnership.